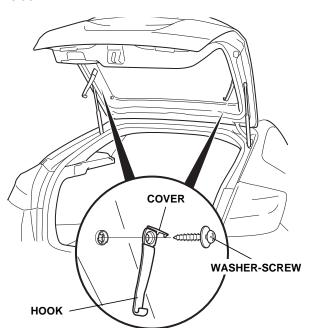
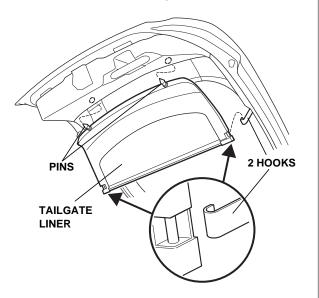


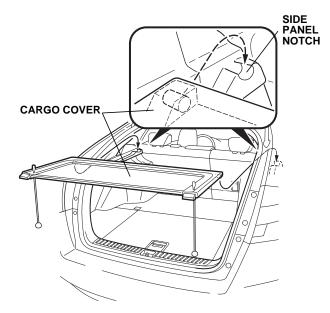
 Repeat this procedure to install the tailgate support strut on the other side of the vehicle. 2. Remove the washer-screw from the tailgate left panel. Open the cover on the hook, then use the washer-screw to install the hook to the tailgate panel. Repeat this step to install a hook on the right side.



3. Snap the tailgate liner onto the hooks. Align the pins on the tailgate liner with the holes in the tailgate, then push on the liner to seat the pins.



4. Slide the rods on the cargo cover into the notches in the cargo area side panels.



5. Install the cords onto the pins on the tailgate.

