

Accessory

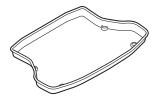
TRUNK TRAY P/N 08U45-TR0-100 Application

2012 CIVIC 2 AND 4-DOOR Publications No.
All 45611

Issue Date
APRIL 2011

PART LIST

Trunk tray



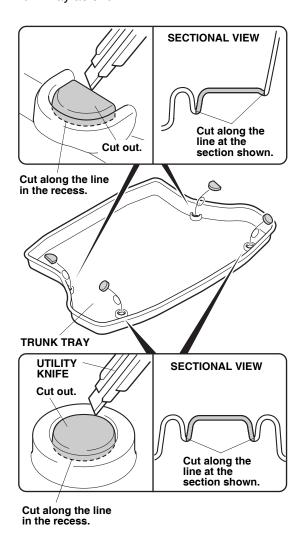
TOOLS AND SUPPLIES REQUIRED

Utility knife

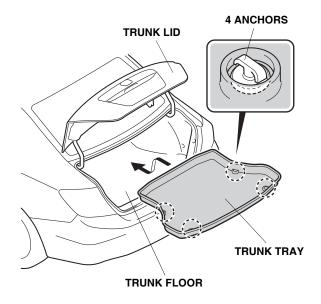
INSTALLATION

With Cargo Net

 Using a utility knife, cut out the four points of the trunk tray as shown.



2. Open the trunk lid. Place the trunk tray on the trunk floor.



Without Cargo Net

 Open the trunk lid. Place the trunk tray on the trunk floor.

