

Accessory

CARGO MAT P/N 08P11-SZT-110 Application

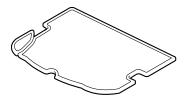
2011 CR-Z

Publications No. All 43555

Issue Date
AUG 2010

### **PARTS LIST**

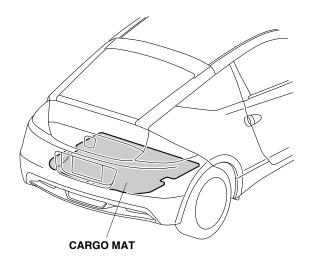
Cargo mat



# **TOOLS AND SUPPLIES REQUIRED**

Scissors

# Illustration of the Cargo Mat Installed in the Vehicle



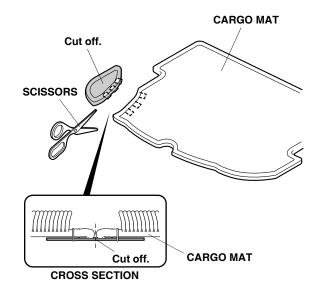
### **INSTALLATION**

**Customer Information:** The information in this installation instruction is intended for use only by skilled technicians who have the proper tools, equipment, and training to correctly and safely add equipment to your vehicle. These procedures should not be attempted by "do-it-yourselfers."

If the vehicle is equipped with a subwoofer, continue with step 1; otherwise, go to step 2.

# With Subwoofer

1. Using scissors, cut off the cargo mat as shown.



2. Open the hatch, and place the cargo mat on the cargo floor as shown.

