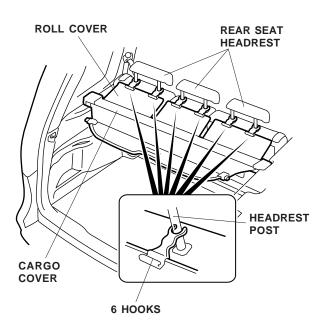
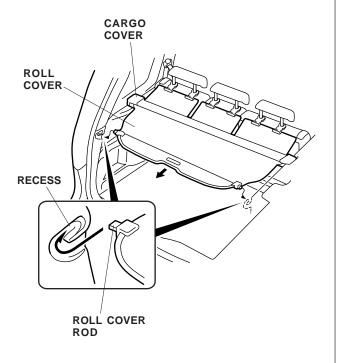


4. Attach the six front roll cover hooks to the rear seat headrest posts as shown.

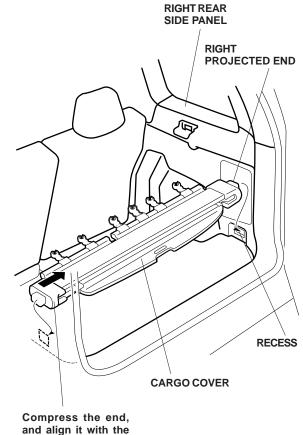


5. Slide both ends of the rear roll cover rod into the recesses in the rear side trim panel.



Storing the Cargo Cover

6. Insert the right end of the cargo cover into the recess in the right rear side trim panel, and compress the cargo cover. Insert the left end of the cargo cover into the recess in the left rear side trim panel by compressing the cargo cover and aligning the end with the recess in the left rear side panel.



and align it with the recess in the left rear side panel.

USE AND CARE

- The front roll cover cannot be used when the rear seat is stored.
- Do not place cargo on the front and rear roll covers.
- Do not hang anything from the roll cover hooks.